

GTXO-S14V

3.3 & 5V Stratum 3 Sinewave

TCXO

- Ideally suited for Telecomms applications
- 3.3V or 5.0V supply voltage
- Sinewave output
- Stratum 3 compliant models available
- ±4.6ppm stability over 20 years



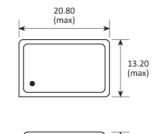
CONFIGURABLE OPTIONS	
Parameter	Option Code
Frequency	
Temperature stability	
Any	
±0.28ppm (up to 50.0MHz)	D
±0.5ppm (up to 100MHz)	Е
±1.0ppm (up to 100MHz)	F
Supply voltage (V _{DD})	
Any	
+3.3V (±5%)	L
+5.0V (±5%)	Р
Temperature range	
Any	
-20 to +70°C	
-40 to +85°C	



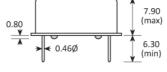
SPECIFICATIONS

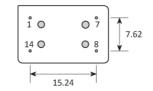
Frequency range	6.40 ~ 52.0MHz
Dimensions	20.8 x 13.1 x 7.9mm
Frequency	±1.0ppm (@ +25°C)
calibration	
Frequency	±4.6ppm
stability	
* see note below	
Holdover stability	±0.32ppm max over 24hrs
(option D only)	
Temperature	±0.4ppm max
hysteresis	
Storage	-55 to +125°C
temperature	
range	
Frequency vs	±50ppb, V _{DD} ±5%
supply voltage	
Frequency vs load	±50ppb, Z _L ±5%
change	20
Ageing	±3.0ppm max 20 years
Short term ageing	±40ppb per day, ±4.63x10 ⁻¹³ per sec
(option D only)	5.0m/, tun 10.0m/, may
Supply current Output waveform	6.0mA typ, 10.0mA max
Harmonics	Sinewave, 1dBm into 50Ω -30dBc max
Spurious Start up time	-80dBc max
Start up time	1.0ms max
Frequency adjustment	±10ppm min 50%V _{DD} ±40%V _{DD}
±5% linearity,	
positive slope	
Phase noise (typ	-90dBc/Hz @ 10Hz
(a) 19.44MHz)	-120dBc/Hz @ 100Hz
,	-140dBc/Hz @ 1kHz
	-150dBc/Hz @ 10kHz
	-152dBc/Hz @ 100kHz
Period jitter RMS	3ps typ, 5ps max
Phase jitter RMS	0.5ps typ, 1.0ps max, 12kHz~f _o /2

PACKAGE DRAWING



PIN	CONNECTION
1	Freq adjustment
7	Ground
8	Output
14	Supply





Dimensions in mm



ORDERING INFORMATION

To request a quotation for the GTXO-S14V please use the configurable options form to choose the options you require and then submit your configured product to our team. Our expert advisers are always happy to help with your requirements and can be contacted on +44 1460 256 100 or at sales@golledge.com.

Following product selection you will be issued with a seven character Golledge part number. Your Golledge part number is the internationally accepted Golledge manufacturing part number (MPN) that should be used for all project documentation, including bills of materials (BoMs) and purchase orders.

If you have any queries regarding any of our documentation our dedicated sales team will be happy to help.

HANDLING & STORAGE



Human Body Model (HBM) 1A (250V to < 500V)



Moisture Sensitivity Level (MSL): 1

CONSTRUCTION

Hermetically sealed DIL-14 package

COMPLIANCE



Lead-free (< 0.1% by weight)



RoHS compliant with no exemptions.